

Tuesday, Dec. 17, 2019 For Immediate Release **Contacts: Bruce Freed**

bffreed@politicalaccountability.net

202-464-1570 ext. 102

Dan Carroll

dcarroll@politicalaccountability.net

202-464-1570 ext. 103

Mutual Fund Support for Corporate Political Disclosure Continues Steady Rise; BlackRock, Vanguard and Fidelity Remain Outliers

2019 PROXY SEASON ANALYSIS DECEMBER 17, 2019

WASHINGTON -- The largest mutual funds' support for the Center for Political Accountability's corporate political disclosure resolution continued to steadily rise in 2019, to 56.0 percent from 52.7 percent in 2018 according to analysis based on the Morningstar[®] Fund Votes Database.¹ This increased support continues to build on the strong momentum of the 8.2 percentage point increase from the 2017 to 2018 proxy seasons.

Going against this trend were the Big Three institutional investors – BlackRock, Vanguard and Fidelity – which continued to oppose the Center's political disclosure resolution. In contrast, the other institutional investor behemoth, State Street, increased its support over last year.

Of the 45 large asset managers, only one (PIMCO) supported 100 percent of the political spending resolutions and 10 supported none. Eighteen of the 45 groups increased their support from 2018 to 2019, while 20 decreased support. Since 2017 30 of the funds increased their support for the political disclosure resolution while just 9 decreased their support.

¹ Fund Votes, a Morningstar Company. The Fund Votes database, made up of over 110 million proxy voting decisions by large financial institutions, spans 15 years of mutual fund proxy voting disclosure. The data has been indexed to facilitate analysis of investment institutions' voting patterns on a wide range of issues proposed by shareholders.

"Political spending is widely recognized as posing an even greater risk in today's hyperpolarized political environment," said CPA President Bruce Freed. "The continued increase in support for disclosure reflects mutual fund recognition that this should be the norm for companies."

"It's hard to understand why the Big Three institutional investors continue to resist this trend. Their obstinance puts companies – and their clients investing through them – at risk."

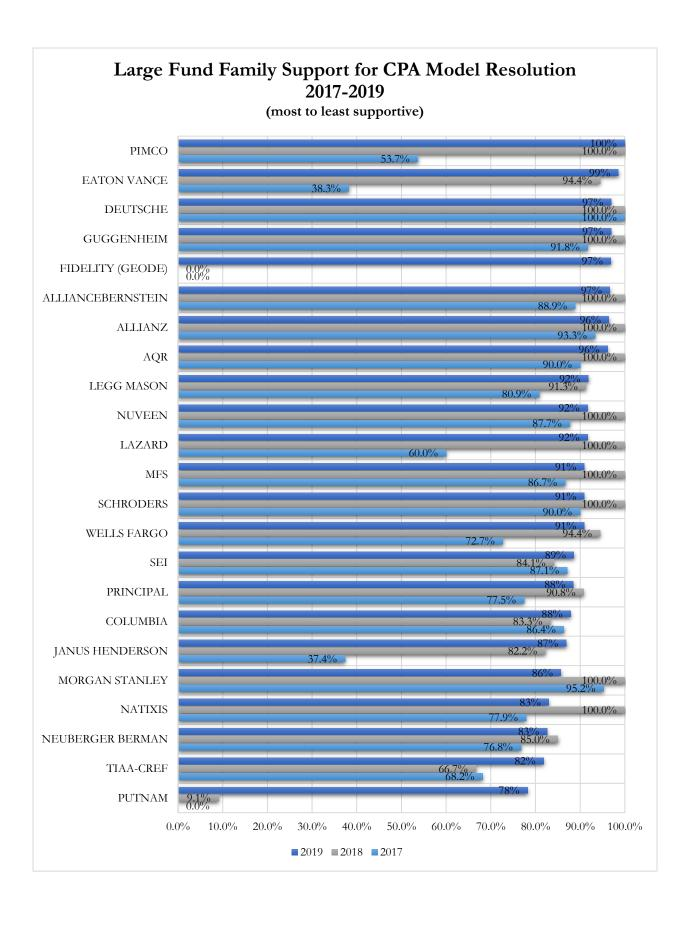
Four groups—Fidelity (GEODE), Putnam, Schwab and Affiliated Managers—increased their support by over 20 percentage points. Average shareholder support for CPA's model resolution continued to rise in 2019, at 36.4 percent, up from 34.0 percent last year. Contrary to this upward trend, Northern, Goldman Sachs, Natixis and Morgan Stanley decreased their support for the resolution.

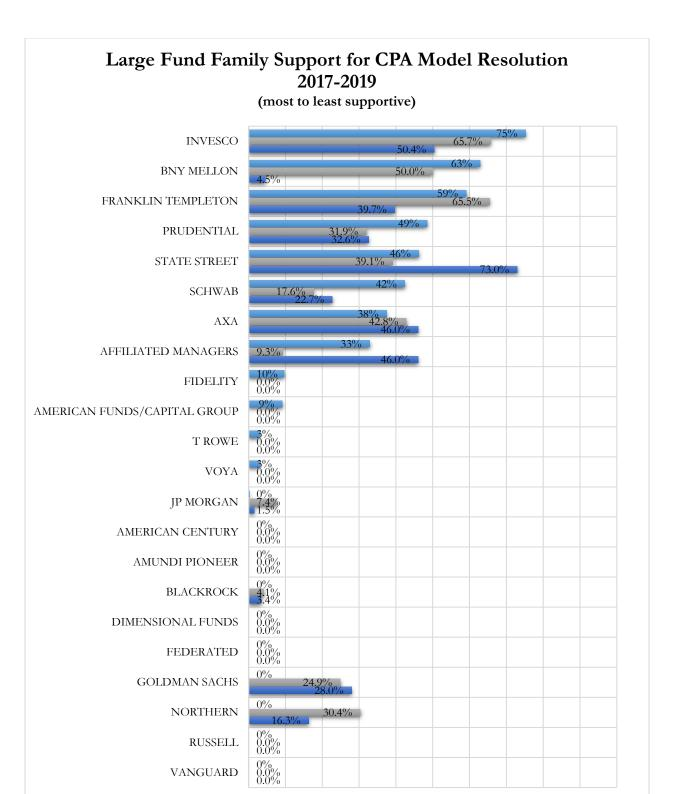
Fund Votes examined 45 fund groups' votes across the 2017-2019 proxy seasons. This study sought to profile the spectrum of voting patterns across the wide range of funds managed by large assets managers.

The 45 fund groups identified were those indexed in the Fund Votes database that had cast votes on at least 5 resolutions in each of the last three proxy seasons and were among the largest asset managers. Their total global assets under management amount to over \$43 trillion, according to IPE's Global 400 Asset Manager Ranking.

Other notable findings include the following:

- The 18 funds increasing support this year averaged a 17.7 percentage point increase while the 20 funds that decreased support averaged an 8.5 percentage point decrease.
- In 2017, only 12 of the 45 fund groups supported 80 percent or more of the resolutions voted upon; in 2019, this figure climbed to 22 fund groups.
- Only nine groups failed to support a single political spending disclosure resolution in 2019 compared with 11 groups in 2018 and 12 in 2017.



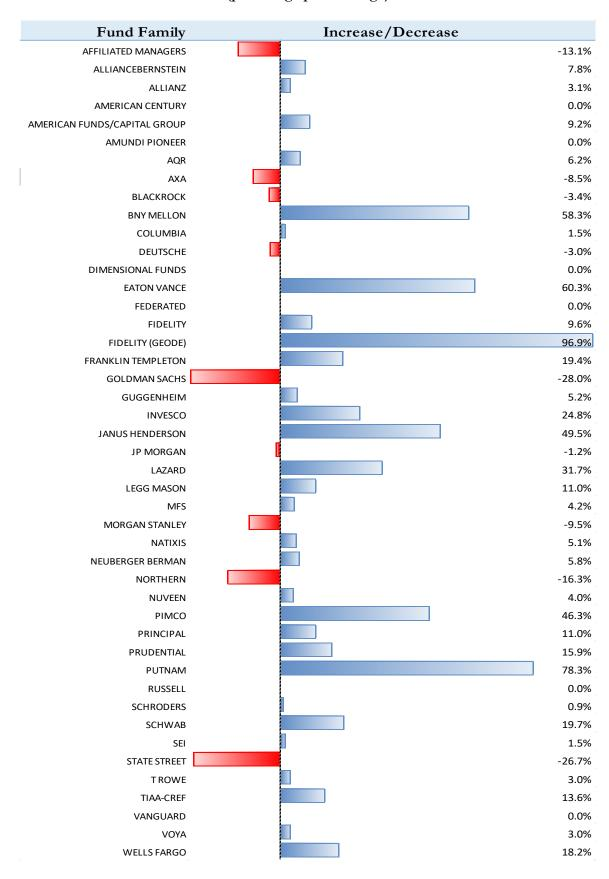


 $0.0\% \quad 10.0\% \quad 20.0\% \quad 30.0\% \quad 40.0\% \quad 50.0\% \quad 60.0\% \quad 70.0\% \quad 80.0\% \quad 90.0\% \quad 100.0\%$

■2019 **■**2018 **■**2017

Large Fund Family Change in Support 2017-2019

(percentage point change)



This year's survey considered 12,240 votes cast by 45 groups on 33 shareholder-sponsored resolutions during the 2019 proxy season, 6,225 votes cast on 18 resolutions in the 2018 season, and 7,922 votes cast on 22 resolutions in the 2017 season.

The Appendix lists all the shareholder proposals based on the CPA model resolution that came to a vote in the 2019 proxy season. A typical CPA model resolution asks companies to report on and semiannually update the following:

- 1. Policies and procedures for making, with corporate funds or assets, contributions and expenditures (direct or indirect) to (a) participate or intervene in any political campaign on behalf of (or in opposition to) any candidate for public office, or (b) influence the general public, or any segment thereof, with respect to an election or referendum.
- 2. Monetary and non-monetary contributions and expenditures (direct and indirect) used in the manner described in section 1 above, including:
 - a. The identity of the recipient as well as the amount paid to each; and
 - b. The title(s) of the person(s) in the Company responsible for decision-making

Mutual funds looking to update their proxy voting policies with more specific guidance on disclosure and oversight of corporate election spending may draw on Appendix 2 of The Conference Board's <u>Handbook on Corporate Political Activity</u>, in which sample proxy voting guidelines are provided.

In addition, CPA's one-page summary on the <u>key elements of meaningful corporate political disclosure</u> provides concise guidance to proxy voters as they try to determine where the gaps may exist in a company's policies and disclosure.

APPENDIX

Shareholder-Sponsored Resolutions Based on the CPA Model Resolution Voted Upon in 2019

Alaska Air Group May 9, 2019 John Chevedden 43.47% Allstae Corp. May 21, 2019 International Brotherhood of Teamsters 46.88% American Airlines Group Inc. June 12, 2019 John Chevedden 22.74% American Tower Corp. May 21, 2019 James McRitchie 34.95% American Water Works Company Inc. May 10, 2019 Trillium Asset Mgt. 30.98% CardMax Inc. June 25, 2019 International Brotherhood of Teamsters 29.85% Centene Corp. April 23, 2019 Friends Fiduciary 41.58% Chemed May 20, 2019 John Chevedden 46.20% CMS Energy Corp. May 3, 2019 June stor Voice 34.33% Cognizant Technology Solutions Corp. June 4, 2019 James McRitchie 53.63% DTE Energy Co. May 2, 2019 Mercy Investment Services 33.56% Duke Energy Corp. May 20, 2019 Office of the New York State Comptroller 55.78% Exxon-Mobil May 29, 2019 John Chevedden 43.70% Exyon-Mobil May 22, 2019 John Chevedden 4	Company	AGM Date	Shareholder Proponent	Support
American Airlines Group Inc. June 12, 2019 John Chevedden 22.74% American Tower Corp. May 21, 2019 James McRitchie 34.95% American Water Works Company Inc. May 10, 2019 Trillium Asset Mgt. 36.98% CarMax Inc. June 25, 2019 International Brotherhood of Teamsters 29.85% Centene Corp. April 23, 2019 Friends Fiduciary 41.58% Chemed May 20, 2019 John Chevedden 46.20% CMS Energy Corp. May 3, 2019 Investor Voice 34.33% Cognizant Technology Solutions Corp. June 4, 2019 James McRitchie 53.63% DTE Energy Cor. May 9, 2019 Mercy Investment Services 33.56% Duke Energy Corp. May 20, 2019 Office of the New York State Comptroller 35.78% Exxon-Mobil May 29, 2019 Unitarian Universalists 26.11% Fisery Inc. May 22, 2019 John Chevedden 43.76% Ford Motor Co. May 9, 2019 Mercy Investment Services 18.82% Illumina Inc. May 22, 2019 John Chevedden 37.71% </td <td>Alaska Air Group</td> <td>May 9, 2019</td> <td>John Chevedden</td> <td></td>	Alaska Air Group	May 9, 2019	John Chevedden	
American Tower Corp. May 21, 2019 James McRitchie 34.95% American Water Works Company Inc. May 10, 2019 Trillium Asset Mgt. 36.98% CarMax Inc. June 25, 2019 International Brotherhood of Teamsters 29.85% Centene Corp. April 23, 2019 Friends Fiduciary 41.58% Chemed May 20, 2019 John Chevedden 46.20% CMS Energy Corp. May 3, 2019 Investor Voice 34.33% Cognizant Technology Solutions Corp. June 4, 2019 James McRitchie 53.63% DTE Energy Co. May 9, 2019 Mercy Investment Services 33.56% Duke Energy Corp. May 2, 2019 Office of the New York State Comptroller 35.78% Equinis Inc. May 29, 2019 Unitarian Universalists 26.11% Eiserv Inc. May 29, 2019 John Chevedden 43.76% Ford Motor Co. May 9, 2019 Mercy Investment Services 18.82% Illumina Inc. May 29, 2019 James McRitchie 37.71% J.B. Hunt Transport Services Inc. April 18, 2019 John Chevedden 49	Allstate Corp.	May 21, 2019	International Brotherhood of Teamsters	46.88%
American Water Works Company Inc. May 10, 2019 Trillium Asset Mgt. 36,98% CarMax Inc. June 25, 2019 International Brotherhood of Teamsters 29,85% Centene Corp. April 23, 2019 Friends Fiduciary 41,58% Chemed May 20, 2019 John Chevedden 46,20% CMS Energy Corp. May 3, 2019 Investor Voice 34,33% Cognizant Technology Solutions Corp. June 4, 2019 James McRitchie 55,63% DTE Energy Co. May 9, 2019 Mercy Investment Services 33,56% Duke Energy Corp. May 2, 2019 Office of the New York State Comptroller 35,78% Equinix Inc. May 30, 2019 John Chevedden 34,20% Exxon-Mobil May 22, 2019 Unitarian Universalists 26,11% Fiserv Inc. May 22, 2019 John Chevedden 43,76% Ford Motor Co. May 9, 2019 James McRitchie 37,71% J.B. Hunt Transport Services Inc. April 18, 2019 International Brotherhood of Teamsters 31,74% Kohl's Corp. May 15, 2019 John Chevedden	American Airlines Group Inc.	June 12, 2019	John Chevedden	22.74%
CarMax Inc. June 25, 2019 International Brotherhood of Teamsters 29.85% Centene Corp. April 23, 2019 Friends Fiduciary 41.58% Chemed May 20, 2019 John Chevedden 46.20% CMS Energy Corp. May 3, 2019 Investor Voice 34.33% Cognizant Technology Solutions Corp. June 4, 2019 James McRitchie 53.63% DTE Energy Co. May 9, 2019 Mercy Investment Services 33.56% Duke Energy Corp. May 2, 2019 Office of the New York State Comptroller 35.78% Equinix Inc. May 30, 2019 John Chevedden 34.20% Exxon-Mobil May 29, 2019 Unitarian Universalists 26.11% Fiserv Inc. May 22, 2019 John Chevedden 43.76% Ford Motor Co. May 9, 2019 Mercy Investment Services 18.82% Illumia Inc. May 29, 2019 James McRitchie 37.71% J.B. Hunt Transport Services Inc. April 18, 2019 International Brotherhood of Teamsters 31.74% Kohl's Corp. May 15, 2019 John Chevedden 49.82%	American Tower Corp.	May 21, 2019	James McRitchie	34.95%
Centene Corp. April 23, 2019 Friends Fiduciary 41.58% Chemed May 20, 2019 John Chevedden 46.20% CMS Energy Corp. May 3, 2019 Investor Voice 34.33% Cognizant Technology Solutions Corp. June 4, 2019 James McRitchie 53.63% DTE Energy Co. May 9, 2019 Mercy Investment Services 33.56% Duke Energy Corp. May 2, 2019 Office of the New York State Comptroller 35.78% Equinix Inc. May 30, 2019 John Chevedden 34.20% Exxon-Mobil May 29, 2019 Unitarian Universalists 26.11% Fiserv Inc. May 29, 2019 Mercy Investment Services 18.82% Illumina Inc. May 9, 2019 Mercy Investment Services 18.82% Illumina Inc. May 15, 2019 John Chevedden 37.71% J.B. Hunt Transport Services Inc. April 18, 2019 International Brotherhood of Teamsters 31.74% Kohl's Corp. May 15, 2019 John Chevedden 49.82% Loews Corp. May 14, 2019 Glean Yield Asset Mgt. 27.79%	American Water Works Company Inc.	May 10, 2019	Trillium Asset Mgt.	36.98%
Chemed May 20, 2019 John Chevedden 46.20% CMS Energy Corp. May 3, 2019 Investor Voice 34.33% Cognizant Technology Solutions Corp. June 4, 2019 James McRitchie 53.63% DTE Energy Co. May 9, 2019 Mercy Investment Services 33.56% Duke Energy Corp. May 2, 2019 Office of the New York State Comptroller 35.78% Equinis Inc. May 30, 2019 John Chevedden 34.20% Exxon-Mobil May 29, 2019 Unitarian Universalists 26.11% Fiserv Inc. May 22, 2019 John Chevedden 43.76% Ford Motor Co. May 9, 2019 Mercy Investment Services 18.82% Illumina Inc. May 29, 2019 John Chevedden 37.71% J.B. Hunt Transport Services Inc. April 18, 2019 International Brotherhood of Teamsters 31.74% Kohl's Corp. May 15, 2019 John Chevedden 49.82% Loews Corp. May 14, 2019 Clean Yield Asset Mgt. 27.79% Macy's Inc. May 17, 2019 Mercy Investment Services 53.06% <t< td=""><td>CarMax Inc.</td><td>June 25, 2019</td><td>International Brotherhood of Teamsters</td><td>29.85%</td></t<>	CarMax Inc.	June 25, 2019	International Brotherhood of Teamsters	29.85%
CMS Energy Corp. May 3, 2019 Investor Voice 34.33% Cognizant Technology Solutions Corp. June 4, 2019 James McRitchie 53.63% DTE Energy Co. May 9, 2019 Mercy Investment Services 33.56% Duke Energy Corp. May 2, 2019 Office of the New York State Comptroller 35.78% Equinix Inc. May 30, 2019 John Chevedden 34.20% Exxon-Mobil May 29, 2019 Unitarian Universalists 26.11% Fisery Inc. May 22, 2019 John Chevedden 43.76% Ford Motor Co. May 9, 2019 Mercy Investment Services 18.82% Illumia Inc. May 29, 2019 James McRitchie 37.71% J.B. Hunt Transport Services Inc. April 18, 2019 International Brotherhood of Teamsters 31.74% Kohl's Corp. May 15, 2019 John Chevedden 49.82% Loews Corp. May 14, 2019 Clean Yield Asset Mgt. 27.79% Macy's Inc. May 14, 2019 Mercy Investment Services 53.06% Netflix Inc. June 6, 2019 Myra K. Young 41.69%	Centene Corp.	April 23, 2019	Friends Fiduciary	41.58%
Cognizant Technology Solutions Corp. June 4, 2019 James McRitchie 53.63% DTE Energy Co. May 9, 2019 Mercy Investment Services 33.56% Duke Energy Corp. May 2, 2019 Office of the New York State Comptroller 35.78% Equinix Inc. May 30, 2019 John Chevedden 34.20% Exxon-Mobil May 29, 2019 Unitarian Universalists 26.11% Fiserv Inc. May 22, 2019 John Chevedden 43.76% Ford Motor Co. May 9, 2019 Mercy Investment Services 18.82% Illumina Inc. May 29, 2019 James McRitchie 37.71% J.B. Hunt Transport Services Inc. April 18, 2019 International Brotherhood of Teamsters 31.74% Kohl's Corp. May 15, 2019 John Chevedden 49.82% Loews Corp. May 14, 2019 Clean Yield Asset Mgt. 27.79% Macy's Inc. May 17, 2019 Mercy Investment Services 53.06% Netflix Inc. June 6, 2019 Myra K. Young 41.69% NextEra Energy Inc. May 23, 2019 Office of the New York State Comptroller	Chemed	May 20, 2019	John Chevedden	46.20%
DTE Energy Co. May 9, 2019 Mercy Investment Services 33.56% Duke Energy Corp. May 2, 2019 Office of the New York State Comptroller 35.78% Equinix Inc. May 30, 2019 John Chevedden 34.20% Exxon-Mobil May 29, 2019 Unitarian Universalists 26.11% Fiserv Inc. May 22, 2019 John Chevedden 43.76% Ford Motor Co. May 9, 2019 Mercy Investment Services 18.82% Illumina Inc. May 92, 2019 James McRitchie 37.71% J.B. Hunt Transport Services Inc. April 18, 2019 International Brotherhood of Teamsters 31.74% Kohl's Corp. May 15, 2019 John Chevedden 49.82% Loews Corp. May 14, 2019 Clean Yield Asset Mgt. 27.79% Macy's Inc. May 17, 2019 Mercy Investment Services 53.06% Netflix Inc. June 6, 2019 Myra K. Young 41.69% NextEra Energy Inc. May 23, 2019 Office of the New York State Comptroller 48.71% Northern Trust Corp. April 23, 2019 Unitarian Universalists <t< td=""><td>CMS Energy Corp.</td><td>May 3, 2019</td><td>Investor Voice</td><td>34.33%</td></t<>	CMS Energy Corp.	May 3, 2019	Investor Voice	34.33%
Duke Energy Corp. May 2, 2019 Office of the New York State Comptroller 35.78% Equinix Inc. May 30, 2019 John Chevedden 34.20% Exxon-Mobil May 29, 2019 Unitarian Universalists 26.11% Fiserv Inc. May 22, 2019 John Chevedden 43.76% Ford Motor Co. May 9, 2019 Mercy Investment Services 18.82% Illumina Inc. May 29, 2019 James McRitchie 37.71% J.B. Hunt Transport Services Inc. April 18, 2019 International Brotherhood of Teamsters 31.74% Kohl's Corp. May 15, 2019 John Chevedden 49.82% Loews Corp. May 14, 2019 Clean Yield Asset Mgt. 27.79% Macy's Inc. May 17, 2019 Mercy Investment Services 53.06% Netflix Inc. June 6, 2019 Myra K. Young 41.69% NextEra Energy Inc. May 23, 2019 Office of the New York State Comptroller 48.71% Northern Trust Corp. April 23, 2019 Unitarian Universalists 25.51% Nucor Corp. May 9, 2019 First Affirmative Financial Network	Cognizant Technology Solutions Corp.	June 4, 2019	James McRitchie	53.63%
Equinix Inc. May 30, 2019 John Chevedden 34.20% Exxon-Mobil May 29, 2019 Unitarian Universalists 26.11% Fiserv Inc. May 22, 2019 John Chevedden 43.76% Ford Motor Co. May 9, 2019 Mercy Investment Services 18.82% Illumina Inc. May 29, 2019 James McRitchie 37.71% J.B. Hunt Transport Services Inc. April 18, 2019 International Brotherhood of Teamsters 31.74% Kohl's Corp. May 15, 2019 John Chevedden 49.82% Loews Corp. May 14, 2019 Clean Yield Asset Mgt. 27.79% Macy's Inc. May 17, 2019 Mercy Investment Services 53.06% Netflix Inc. June 6, 2019 Myra K. Young 41.69% NextEra Energy Inc. May 23, 2019 Office of the New York State Comptroller 48.71% Northern Trust Corp. April 23, 2019 Unitarian Universalists 25.51% Nucor Corp. May 9, 2019 First Affirmative Financial Network 40.60% PayPal Holdings Inc. May 22, 2019 James McRitchie 8.44%	DTE Energy Co.	May 9, 2019	Mercy Investment Services	33.56%
Exxon-MobilMay 29, 2019Unitarian Universalists26.11%Fiserv Inc.May 22, 2019John Chevedden43.76%Ford Motor Co.May 9, 2019Mercy Investment Services18.82%Illumina Inc.May 29, 2019James McRitchie37.71%J.B. Hunt Transport Services Inc.April 18, 2019International Brotherhood of Teamsters31.74%Kohl's Corp.May 15, 2019John Chevedden49.82%Loews Corp.May 14, 2019Clean Yield Asset Mgt.27.79%Macy's Inc.May 17, 2019Mercy Investment Services53.06%Netflix Inc.June 6, 2019Myra K. Young41.69%NextEra Energy Inc.May 23, 2019Office of the New York State Comptroller48.71%Northern Trust Corp.April 23, 2019Unitarian Universalists25.51%Nucor Corp.May 9, 2019First Affirmative Financial Network40.60%PayPal Holdings Inc.May 22, 2019James McRitchie8.44%Republic ServicesMay 17, 2019International Brotherhood of Teamsters23.25%Roper Technologies Inc.June 10, 2019Sonen Capital43.07%Royal Caribbean Cruises Ltd.May 30, 2019Office of the New York State Comptroller37.05%Western Union Co.May 17, 2019John Chevedden44.33%Wyndham DestinationsMay 16, 2019Mercy Investment Services35.60%	Duke Energy Corp.	May 2, 2019	Office of the New York State Comptroller	35.78%
Fiserv Inc. May 22, 2019 John Chevedden 43.76% Ford Motor Co. May 9, 2019 Mercy Investment Services 18.82% Illumina Inc. May 29, 2019 James McRitchie 37.71% J.B. Hunt Transport Services Inc. April 18, 2019 International Brotherhood of Teamsters 31.74% Kohl's Corp. May 15, 2019 John Chevedden 49.82% Loews Corp. May 14, 2019 Clean Yield Asset Mgt. 27.79% Macy's Inc. May 17, 2019 Mercy Investment Services 53.06% Netflix Inc. June 6, 2019 Myra K. Young 41.69% NextEra Energy Inc. May 23, 2019 Office of the New York State Comptroller 48.71% Northern Trust Corp. April 23, 2019 Unitarian Universalists 25.51% Nucor Corp. May 9, 2019 First Affirmative Financial Network 40.60% PayPal Holdings Inc. May 22, 2019 James McRitchie 8.44% Republic Services May 17, 2019 International Brotherhood of Teamsters 23.25% Roper Technologies Inc. June 10, 2019 Sonen Capital 43.07% Royal Caribbean Cruises Ltd. May 30, 2019 Office of the New York State Comptroller 34.45% Simon Property Group Inc. May 8, 2019 Office of the New York State Comptroller 37.05% Western Union Co. May 17, 2019 John Chevedden 44.33% Wyndham Destinations May 16, 2019 Mercy Investment Services 35.60%	Equinix Inc.	May 30, 2019	John Chevedden	34.20%
Ford Motor Co. May 9, 2019 Mercy Investment Services 18.82% Illumina Inc. May 29, 2019 James McRitchie 37.71% J.B. Hunt Transport Services Inc. April 18, 2019 International Brotherhood of Teamsters 31.74% Kohl's Corp. May 15, 2019 John Chevedden 49.82% Loews Corp. May 14, 2019 Clean Yield Asset Mgt. 27.79% Macy's Inc. May 17, 2019 Mercy Investment Services 53.06% Netflix Inc. June 6, 2019 Myra K. Young 41.69% NextEra Energy Inc. May 23, 2019 Office of the New York State Comptroller Northern Trust Corp. April 23, 2019 Unitarian Universalists 25.51% Nucor Corp. May 9, 2019 First Affirmative Financial Network 40.60% PayPal Holdings Inc. May 22, 2019 James McRitchie 8.44% Republic Services May 17, 2019 International Brotherhood of Teamsters 23.25% Roper Technologies Inc. June 10, 2019 Sonen Capital 43.07% Royal Caribbean Cruises Ltd. May 30, 2019 Office of the New York State Comptroller 34.45% Simon Property Group Inc. May 8, 2019 Office of the New York State Comptroller 37.05% Western Union Co. May 17, 2019 John Chevedden 44.33% Wyndham Destinations May 16, 2019 Mercy Investment Services 35.60%	Exxon-Mobil	May 29, 2019	Unitarian Universalists	26.11%
Illumina Inc.May 29, 2019James McRitchie37.71%J.B. Hunt Transport Services Inc.April 18, 2019International Brotherhood of Teamsters31.74%Kohl's Corp.May 15, 2019John Chevedden49.82%Loews Corp.May 14, 2019Clean Yield Asset Mgt.27.79%Macy's Inc.May 17, 2019Mercy Investment Services53.06%Netflix Inc.June 6, 2019Myra K. Young41.69%NextEra Energy Inc.May 23, 2019Office of the New York State Comptroller48.71%Northern Trust Corp.April 23, 2019Unitarian Universalists25.51%Nucor Corp.May 9, 2019First Affirmative Financial Network40.60%PayPal Holdings Inc.May 22, 2019James McRitchie8.44%Republic ServicesMay 17, 2019International Brotherhood of Teamsters23.25%Roper Technologies Inc.June 10, 2019Sonen Capital43.07%Royal Caribbean Cruises Ltd.May 30, 2019Office of the New York State Comptroller34.45%Simon Property Group Inc.May 8, 2019Office of the New York State Comptroller37.05%Western Union Co.May 17, 2019John Chevedden44.33%Wyndham DestinationsMay 16, 2019Mercy Investment Services35.60%	Fiserv Inc.	May 22, 2019	John Chevedden	43.76%
J.B. Hunt Transport Services Inc.April 18, 2019International Brotherhood of Teamsters31.74%Kohl's Corp.May 15, 2019John Chevedden49.82%Loews Corp.May 14, 2019Clean Yield Asset Mgt.27.79%Macy's Inc.May 17, 2019Mercy Investment Services53.06%Netflix Inc.June 6, 2019Myra K. Young41.69%NextEra Energy Inc.May 23, 2019Office of the New York State Comptroller48.71%Northern Trust Corp.April 23, 2019Unitarian Universalists25.51%Nucor Corp.May 9, 2019First Affirmative Financial Network40.60%PayPal Holdings Inc.May 22, 2019James McRitchie8.44%Republic ServicesMay 17, 2019International Brotherhood of Teamsters23.25%Roper Technologies Inc.June 10, 2019Sonen Capital43.07%Royal Caribbean Cruises Ltd.May 30, 2019Office of the New York State Comptroller37.05%Simon Property Group Inc.May 8, 2019Office of the New York State Comptroller37.05%Western Union Co.May 17, 2019John Chevedden44.33%Wyndham DestinationsMay 16, 2019Mercy Investment Services35.60%	Ford Motor Co.	May 9, 2019	Mercy Investment Services	18.82%
Kohl's Corp. May 15, 2019 John Chevedden Loews Corp. May 14, 2019 Clean Yield Asset Mgt. Macy's Inc. May 17, 2019 Mercy Investment Services 53.06% Netflix Inc. June 6, 2019 Myra K. Young NextEra Energy Inc. May 23, 2019 Office of the New York State Comptroller Northern Trust Corp. April 23, 2019 Unitarian Universalists 25.51% Nucor Corp. May 9, 2019 First Affirmative Financial Network April 23, 2019 James McRitchie Republic Services May 17, 2019 International Brotherhood of Teamsters Roper Technologies Inc. June 10, 2019 Sonen Capital Ay.07% Royal Caribbean Cruises Ltd. May 30, 2019 Office of the New York State Comptroller May 8, 2019 Office of the New York State Comptroller 34.45% Western Union Co. May 17, 2019 John Chevedden 44.33% May 16, 2019 Mercy Investment Services	Illumina Inc.	May 29, 2019	James McRitchie	37.71%
Loews Corp.May 14, 2019Clean Yield Asset Mgt.27.79%Macy's Inc.May 17, 2019Mercy Investment Services53.06%Netflix Inc.June 6, 2019Myra K. Young41.69%NextEra Energy Inc.May 23, 2019Office of the New York State Comptroller48.71%Northern Trust Corp.April 23, 2019Unitarian Universalists25.51%Nucor Corp.May 9, 2019First Affirmative Financial Network40.60%PayPal Holdings Inc.May 22, 2019James McRitchie8.44%Republic ServicesMay 17, 2019International Brotherhood of Teamsters23.25%Roper Technologies Inc.June 10, 2019Sonen Capital43.07%Royal Caribbean Cruises Ltd.May 30, 2019Office of the New York State Comptroller34.45%Simon Property Group Inc.May 8, 2019Office of the New York State Comptroller37.05%Western Union Co.May 17, 2019John Chevedden44.33%Wyndham DestinationsMay 16, 2019Mercy Investment Services35.60%	J.B. Hunt Transport Services Inc.	April 18, 2019	International Brotherhood of Teamsters	31.74%
Macy's Inc.May 17, 2019Mercy Investment Services53.06%Netflix Inc.June 6, 2019Myra K. Young41.69%NextEra Energy Inc.May 23, 2019Office of the New York State Comptroller48.71%Northern Trust Corp.April 23, 2019Unitarian Universalists25.51%Nucor Corp.May 9, 2019First Affirmative Financial Network40.60%PayPal Holdings Inc.May 22, 2019James McRitchie8.44%Republic ServicesMay 17, 2019International Brotherhood of Teamsters23.25%Roper Technologies Inc.June 10, 2019Sonen Capital43.07%Royal Caribbean Cruises Ltd.May 30, 2019Office of the New York State Comptroller34.45%Simon Property Group Inc.May 8, 2019Office of the New York State Comptroller37.05%Western Union Co.May 17, 2019John Chevedden44.33%Wyndham DestinationsMay 16, 2019Mercy Investment Services35.60%	Kohl's Corp.	May 15, 2019	John Chevedden	49.82%
Netflix Inc.June 6, 2019Myra K. Young41.69%NextEra Energy Inc.May 23, 2019Office of the New York State Comptroller48.71%Northern Trust Corp.April 23, 2019Unitarian Universalists25.51%Nucor Corp.May 9, 2019First Affirmative Financial Network40.60%PayPal Holdings Inc.May 22, 2019James McRitchie8.44%Republic ServicesMay 17, 2019International Brotherhood of Teamsters23.25%Roper Technologies Inc.June 10, 2019Sonen Capital43.07%Royal Caribbean Cruises Ltd.May 30, 2019Office of the New York State Comptroller34.45%Simon Property Group Inc.May 8, 2019Office of the New York State Comptroller37.05%Western Union Co.May 17, 2019John Chevedden44.33%Wyndham DestinationsMay 16, 2019Mercy Investment Services35.60%	Loews Corp.	May 14, 2019	Clean Yield Asset Mgt.	27.79%
NextEra Energy Inc.May 23, 2019Office of the New York State Comptroller48.71%Northern Trust Corp.April 23, 2019Unitarian Universalists25.51%Nucor Corp.May 9, 2019First Affirmative Financial Network40.60%PayPal Holdings Inc.May 22, 2019James McRitchie8.44%Republic ServicesMay 17, 2019International Brotherhood of Teamsters23.25%Roper Technologies Inc.June 10, 2019Sonen Capital43.07%Royal Caribbean Cruises Ltd.May 30, 2019Office of the New York State Comptroller34.45%Simon Property Group Inc.May 8, 2019Office of the New York State Comptroller37.05%Western Union Co.May 17, 2019John Chevedden44.33%Wyndham DestinationsMay 16, 2019Mercy Investment Services35.60%	Macy's Inc.	May 17, 2019	Mercy Investment Services	53.06%
Northern Trust Corp.April 23, 2019Unitarian Universalists25.51%Nucor Corp.May 9, 2019First Affirmative Financial Network40.60%PayPal Holdings Inc.May 22, 2019James McRitchie8.44%Republic ServicesMay 17, 2019International Brotherhood of Teamsters23.25%Roper Technologies Inc.June 10, 2019Sonen Capital43.07%Royal Caribbean Cruises Ltd.May 30, 2019Office of the New York State Comptroller34.45%Simon Property Group Inc.May 8, 2019Office of the New York State Comptroller37.05%Western Union Co.May 17, 2019John Chevedden44.33%Wyndham DestinationsMay 16, 2019Mercy Investment Services35.60%	Netflix Inc.	June 6, 2019	Myra K. Young	41.69%
Nucor Corp.May 9, 2019First Affirmative Financial Network40.60%PayPal Holdings Inc.May 22, 2019James McRitchie8.44%Republic ServicesMay 17, 2019International Brotherhood of Teamsters23.25%Roper Technologies Inc.June 10, 2019Sonen Capital43.07%Royal Caribbean Cruises Ltd.May 30, 2019Office of the New York State Comptroller34.45%Simon Property Group Inc.May 8, 2019Office of the New York State Comptroller37.05%Western Union Co.May 17, 2019John Chevedden44.33%Wyndham DestinationsMay 16, 2019Mercy Investment Services35.60%	NextEra Energy Inc.	May 23, 2019	Office of the New York State Comptroller	48.71%
PayPal Holdings Inc.May 22, 2019James McRitchie8.44%Republic ServicesMay 17, 2019International Brotherhood of Teamsters23.25%Roper Technologies Inc.June 10, 2019Sonen Capital43.07%Royal Caribbean Cruises Ltd.May 30, 2019Office of the New York State Comptroller34.45%Simon Property Group Inc.May 8, 2019Office of the New York State Comptroller37.05%Western Union Co.May 17, 2019John Chevedden44.33%Wyndham DestinationsMay 16, 2019Mercy Investment Services35.60%	Northern Trust Corp.	April 23, 2019	Unitarian Universalists	25.51%
Republic ServicesMay 17, 2019International Brotherhood of Teamsters23.25%Roper Technologies Inc.June 10, 2019Sonen Capital43.07%Royal Caribbean Cruises Ltd.May 30, 2019Office of the New York State Comptroller34.45%Simon Property Group Inc.May 8, 2019Office of the New York State Comptroller37.05%Western Union Co.May 17, 2019John Chevedden44.33%Wyndham DestinationsMay 16, 2019Mercy Investment Services35.60%	Nucor Corp.	May 9, 2019	First Affirmative Financial Network	40.60%
Roper Technologies Inc. June 10, 2019 Sonen Capital A3.07% Royal Caribbean Cruises Ltd. May 30, 2019 Office of the New York State Comptroller Simon Property Group Inc. May 8, 2019 Office of the New York State Comptroller 37.05% Western Union Co. May 17, 2019 John Chevedden Wyndham Destinations May 16, 2019 Mercy Investment Services 35.60%	PayPal Holdings Inc.	May 22, 2019	James McRitchie	8.44%
Royal Caribbean Cruises Ltd.May 30, 2019Office of the New York State Comptroller34.45%Simon Property Group Inc.May 8, 2019Office of the New York State Comptroller37.05%Western Union Co.May 17, 2019John Chevedden44.33%Wyndham DestinationsMay 16, 2019Mercy Investment Services35.60%	Republic Services	May 17, 2019	International Brotherhood of Teamsters	23.25%
Simon Property Group Inc.May 8, 2019Office of the New York State Comptroller37.05%Western Union Co.May 17, 2019John Chevedden44.33%Wyndham DestinationsMay 16, 2019Mercy Investment Services35.60%	Roper Technologies Inc.	June 10, 2019	Sonen Capital	43.07%
Western Union Co.May 17, 2019John Chevedden44.33%Wyndham DestinationsMay 16, 2019Mercy Investment Services35.60%	Royal Caribbean Cruises Ltd.	May 30, 2019	Office of the New York State Comptroller	34.45%
Wyndham Destinations May 16, 2019 Mercy Investment Services 35.60%	Simon Property Group Inc.	May 8, 2019	Office of the New York State Comptroller	37.05%
·	Western Union Co.	May 17, 2019	John Chevedden	44.33%
Wynn Resorts Ltd. May 7, 2019 Office of the New York State Comptroller 34.36%	Wyndham Destinations	May 16, 2019	Mercy Investment Services	35.60%
	Wynn Resorts Ltd.	May 7, 2019	Office of the New York State Comptroller	34.36%